

The Power you need...



CATALOG 20 POWERSPORT BATTERY 22

BATTERY | CHARGER | BOOSTER | TESTER



ABOUT US

BS Battery has become within a few years, one of the largest and most innovative powersport battery manufacturer. Present in both OEM and OES fields, BS Battery offers an exhaustive range of powersport battery solution for all technologies (Lithium, SLA, MF and Dry), as well as for all application fields.

With more than 400 battery types, its 6 subsidiaries around the world and its 2 production basis, BS Battery brand and products are distributed throughout 65 countries, making BS Battery a reliable partner of most of the major distribution players and vehicle manufacturers.



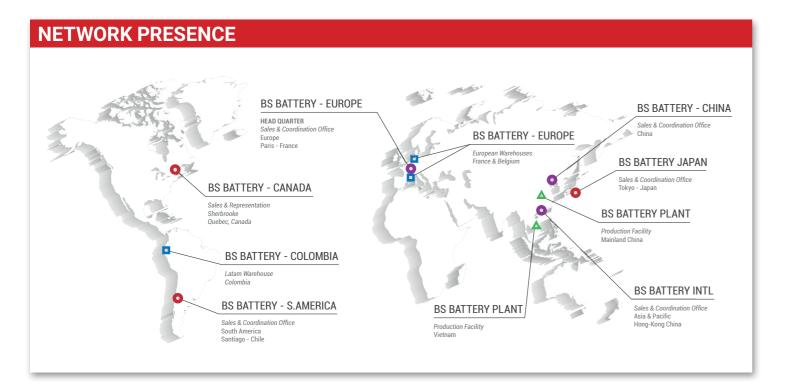
400 BATTERY TYPES



65 COUNTRIES



6 SUBSIDIARIES



BS BATTERY

INNOVATION

BS Battery is the first manufacturer offering a comprehensive line of powersport Factory Activated batteries, known under "SLA" product name. With more than 80 models available, BS Battery "SLA" and "SLA Max" range represents the widest program of ready to use batteries suitable for motorcycle, scooter, ATV, SSV, watercraft, snowmobile and utility vehicles.

Very active on new technologies, BS Battery also offers an exhaustive line of Lithium batteries developed with and for OEM manufacturers. After many years working closely with vehicle manufacturers as OEM supplier, BS Battery has developed a real expertise in Lithium technology for powersport application.

Along with such a range of high-quality Lead acid & Lithium batteries, BS Battery has developed a new smart charger product line and related accessories, designed for delivering a very high level of charging and maintaining performance.



PREMIUM QUALITY

Developed according to the most innovative production processes and engineered under stringent quality control, BS Battery facilities comply with the highest international standards, and are certified ISO 9001, ISO 14001 and ISO/TS 16949. BS Battery is today certified as OEM & OES supplier by major vehicle manufacturers worldwide.













RACING

Racing activities in all fields have always been a heart part of BS Battery DNA.

Thus, BS Battery is strongly present in MotoGP, through the official sponsorship of Fabio Quartararo –2021 World Champion–, in WorldSupersport with GMT94 Yamaha Team, and in Off Road with a strong cooperation with Sherco Team. BS Battery will definitely continue to extend its sponsoring activities, supporting new riders and teams in various championships in future.





SPONSORING

TABLE OF CONTENTS







BALLERIES	6
PACKAGING INFORMATION GUIDE	6
LITHIUM	8
SLA MAX	10
SLA	12
MF	14
DRY	16
COMPARATIVE FEATURES	21
TRANSPORTATION CHART	21
UPGRADE CROSS REFERENCE CHART	22
BATTERY TYPE NUMBER EXPLANATION	23
CHARGERS	24
BS 10	24
BS 15	25
BS 30	26
BS 60	27
BK 20	28
CHARGER SELECTION CHART	29
ACCESSORIES	29
POWER BOX	30
TESTERS	32
BST 50	32
BT 01	33
BT 02	33
POS MATERIAL	34


Disclaimer: these instructions have been written with the most current information available at the time of publication, based on sound engineering principles, research, extensive field experience, and the technical judgment of industry members. However, users are cautioned that this information is subject to change upon developments in technology, field experience, and available fitment data. BS Battery cannot nor does not claim any express or implied responsibility, representation, or warranty concerning this catalog's data or recommendations. Although this catalog has been compiled with the utmost care, BS Battery shall in no event be liable for any loss or damages claimed to have occurred as a result of use of this data or from the recommendations set henceforth. Users should always use the most current edition of the BS Powersports Battery catalog & applications and consult their equipment manufacturer's user manual or service department for specific replacement battery application information. Pictures & creation: Ombeline Guirauton


PACKAGING INFORMATION GUIDE





PACKAGING INFORMATION GUIDE





- 1. Comprehensive technical data:
 - Lithium battery: battery technology, Watt hour, CCA, dimensions and polarity
 - Lead acid battery: battery technology, capacity at 10 & 20 hours, CCA, charging guide
- 2. Comprehensive technical data:
 - · Lithium battery: battery technology, Watt hour, CCA
 - Lead acid battery: battery technology, capacity at 10 & 20 hours, CCA, dimensions and polarity
- 3. Battery charge indicator
- 4. QR code for direct access to BS Battery website

- 5. Lead acid battery type replacement
- 6. VRLA battery
- 7. Ready to start out of the box
- 8. Non-spillable battery, 100% safe and sealed
- 9. HD terminals: design for Harley Davidson bikes
- 10. "Combi pack" delivered with acid pack
- 11. Multilanguage safety instruction CPL regulation
- 12. Dangerous goods transport under certain conditions
- 13. TÜV certification logo



Compliant with 2021 European regulation (EU) 2019/1148 for the sale of acid for batteries



FEATURES

Ready to use

No need for preparation, just plug and play



Lighter weight

Up to 70% lighter than lead acid batteries



Multi-positioning mounting Up to 180°



Extensive cycle life Over 2 000 cycles



Fast charging Super fast charging capabilities



Very low self-discharge Can start engine after a long period of storage



Cold temperature performance Impressive cold cranking performance

Heat resistance

Heat temperature resistance up to 230°C



Robust brass terminals

For enhanced electrical performance



Very safe and environmentally friendly



No Acid, no leakage risk, no heavy metal, no toxic



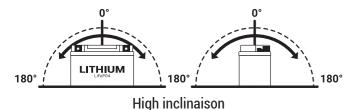
Waterproof design

Silicone sealant for excellent sealing performance



Different spacers are included with each battery to fit lead acid battery casing easily

MOUNTING ANGLES



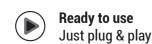
COMPATIBLE CHARGERS

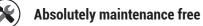
B5 10 Battery size up to 20Ah *BS 30* Battery size up to 60Ah **BK 20** Battery size up to **40Ah**

TECHNICAL FEATURES LITHIUM

BS TYPE - 12V	POWER (Wh)	CCA (A)	CAPACITY AH (10Hr)	DIMEN	SIONS (: W		POLARITY	TERMINAL		ENT - MOST POPU	_
BSLi-01	24	140	2	92	w 52	90	- +	M6	SLA / SLA MAX Replacement for	MF r KTM Original Equ	DRY uipment - LFP001
BSLi-02	24	140	2	107	56	85	- +	M5	BTX4L+/BTZ5S BTX5L/BTZ6S BTX7L BTZ7S BTZ7V BTZ8V	BTX4L-BS BTX5L-BS BTX7L-BS BTZ5S-BS BTZ6S-BS BTZ7S-BS	BB4L-B BB5L-B BB6.5L-B BB7L-B 12N5.5-3B 12N7A-3A
BSLi-03	36	210	3	134	65	92	+ -	M6	BB9-B BTX7A BT7B-4 BT9B-4 BTX9	BTX7A-BS BT7B-BS BT9A-BS BT9B-BS BTX9-BS	BB9-B 12N9-4B-1
BSLi-04/06	48	280	4	134	65	92	+ -	M6	BB12A-A/B BTX12 BT12A BTX14 BTX14H BTX14AH/ BB14-A2/B2 BTZ10S BTZ12S BT12B-4 BTZ14S BT14B-4	BTX12-BS BTX14-BS BTX14AH-BS BTZ10S-BS BT12A-BS BT12B-BS BT212S-BS BT14B-BS BTZ14S-BS	BB10A-A2 BB12A-A/B BB12C-A BB14-A2 BB14-B2 BB14A-A1/A2 12N12A-4A-1
BSLi-05	48	280	4	134	65	92	- +	M6	BB10L-A2/B2 BB12AL-A2 BB16AL-A2 BTX14AHL/ BB14L-A2/B2	BTX14AHL-BS	BB10L-A2/B2 BB10L-BP BB12AL-A BB12AL-A2 BB14L-A1/A2 BB14L-B2 BB16AL-A2 12N14-3A
BSLi-07	60	300	5	148	86	105	+ -	M6	BTX16 BTX16H	BTX16-BS BTX16-BS-1	BB16-B BB16B-A/A1 HBB16A-A/AB BB18-A
BSLi-08	60	300	5	148	86	105	- +	M6	BB16CL-B BTX14L BTX14HL	BTX14L-BS	BB16L-B BB16HL-A-CX BB16CL-B BB18L-A
BSLi-09	72	360	6	148	86	105	<u>+</u> _	M6	BTX20 BTX20CH	BTX20-BS BTX20CH-BS BTX20A-BS	-
BSLi-10	72	360	6	148	86	105		M6	BTX20L BTX20HL BTX24HL/ B50N18L-A/A2/A3 SLA12-19	BTX20L-BS BTX20HL-BS BTX24HL-BS SLA12-19-BS	B50-N18L-A B50-N18L-A2/A3/A1 51913 51814
BSLi-11	96	440	8	165	86	130	+ -	M6	-	-	B60-N30-A 53034
BSLi-12	96	440	8	165	86	130	- +	M6	BIX30L BIX30HL	BIX30L-BS	BB30L-B BB30CL-B B60-N30L-A 12N24-3A 52515 53030

FEATURES







No acid handling Very safe

Spillproof design Totally sealed

Increased power & extended cycle life

Superior capacity

sophisticated construction design provide increased power, extended life and maximum reliability.

Extreme vibration resistance



HD spacers included



Safe & environmentally friendly

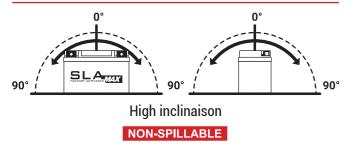


Low discharge rate



* HD spacers are only included with Harley Davidson battery models

MOUNTING ANGLES



COMPATIBLE CHARGERS

<i>BS 10</i>	Battery size up to 20Ah
<i>BS 15</i>	Battery size up to 30Ah
<i>BS 30</i>	Battery size up to 60Ah
<i>B560</i>	Battery size up to 120Ah
BK 20	Battery size up to 40Ah

TECHNICAL FEATURES SLAMAX

FOR HARLEY DAVIDSON

SLA MAX HD models are equipped with specific terminals to fit the mounting without using spacer rings and also with reinforced casing for a maximum vibration resistance. All these features fulfill heavy duty engines requirements such as Harley Davidson vehicles.



BS BATTERY TYPE - 12V	CAPACITY CAPACITY		CCA (EN)	DIME	NSIONS (±2	2mm)	ASSEMBLY LAYOUT	TERMINAL
B2 BALLERA LANE - 15A	Ah (10Hr)	Ah (20Hr)	A (-18°C)	L	W	Н	ASSEMBLY LAYOUT	IENWIINAL
BTX14HL	14	14.7	220	150	87	145	<u>-</u> +	
BTX20HL	20	21.1	310	176	87	154		
BIX30HL	30	31.6	430	166	130	175		



Terminal specifically designed to facilitate the mounting on Harley Davidson motorcycles



BTX20HL and BIX30HL Harley Davidson specific terminals



BTX14HL Harley Davidson specific terminals



Battery case with a grid framework for a maximum vibration resistance

FOR BMW

Developped to fit BMW latest bikes, these SLA Max models are the most advanced batteries on the market with an increased capacity and performance.

BS BATTERY TYPE - 12V	CAPACITY CAPACITY		CCA (EN)	DIME	NSIONS (±2	2mm)	ASSEMBLY LAYOUT	TERMINAL
DO DATTERT TIPE - 12V	Ah (10Hr)	Ah (20Hr)	A (-18°C)	L	W	Н	ASSEMBLY LAYOUT	IENWIINAL
BTX14H*	14	14.7	220	150	87	145	+ -	
BTX16H·	14	16	220	150	87	161	+	
51913	21	22	275	182	77	168		

FOR POLARIS & INDIAN

Developped to fit Indian latest bikes, this SLA Max model provides increased power, extended life and maximum reliability.

BS BATTERY TYPE - 12V CAPACIT		CAPACITY CAPACITY CCA (EN)		DIME	NSIONS (±2	2mm)	ASSEMBLY LAYOUT	TERMINAL
R2 RALLERA LANE - 15A	Ah (10Hr) Ah (20Hr)	A (-18°C)	L	W	Н	ASSEMBLY LAYOUT	TERMINAL	
BTX14AH*	13	13,7	240	134	89	164	+	

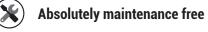
^{*} Models manufactured and designed according to OEM specifications



the SLA batteries are factory activated, maintenance free and completely spill proof. A new environment for powersport battery: it becomes a plug & play solution, extremely simple to install and carry! Our SLA offer is the widest ready to use range available on the market.

FEATURES

Ready to use Just plug & play



Multi-positioning mounting Up to 90°

No acid handling Very safe

> Spillproof design Totally sealed

Increased power & extended cycle life

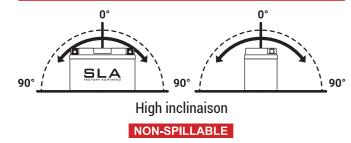


Safe & environmentally friendly



Low discharge rate

MOUNTING ANGLES




COMPATIBLE CHARGERS

<i>B5 10</i>	Battery size up to 20Ah
<i>BS 15</i>	Battery size up to 30Ah
<i>BS 30</i>	Battery size up to 60Ah
<i>B560</i>	Battery size up to 120Ah
BK 20	Battery size up to 40Ah

TEC

CHNICAL	FEATURES	SLA

BS BATTERY TYPE	VOLTAGE V	CAPACITY Ah (10Hr)	CAPACITY Ah (20Hr)	CCA (EN) A (-18°C)	DIMEN L	SIONS (± W	:2mm) H	ASSEMBLY LAYOUT	TERMINAL
BTZ7S	12	6	6.3	130	113	70	105	- T +	Α
BT7B-4	12	6.5	6.8	110	150	65	93	+ -	Α
BTZ7V	12	6.5	6.8	105	113	70	121	- +	Α
BTZ8V	12	7	7.4	120	113	70	130	- +	Α
BT9B-4	12	8	8.4	120	150	68	105	+	Α
BTZ10S	12	8.6	9	190	150	88	93	+	Α
BT12-10Z	12	10	10.5	180	194	59	112	+	Α
BTZ12S	12	11	11.6	215	150	88	110	+ -	Α
BT12B-4	12	10	10.5	210	150	69	130	+	Α
BTZ14S	12	11.2	11.8	230	150	88	110	+	Α
BT14B-4	12	12	12.6	210	150	69	145	+ -	Α
SLA12-19	12	17.7	19	235	182	77	168		Α
BT4B-5	12	2.3	2.4	40	113	38	85	=	J
BTR4A-5	12	2.3	2.4	35	113	48	85	-	1
BTX4L+/BTZ5S	12	4	4.2	65	113	70	85	+	Α
BTX5L/BTZ6S	12	5	5.3	90	113	70	105	-	Α
BTX7L	12	6	6.3	100	113	70	130	-	Α
ВТХ7А	12	6	6.3	105	150	87	93	+	Α
BTX9	12	8	8.4	135	150	87	105	+	Α
BT12A	12	10	10.5	175	150	87	105	+	Α
BTX12	12	10	10.5	180	150	87	130	+	Α
BTX14	12	12	12.6	200	150	87	145	+	Α
BTX14L	12	12	12.6	200	150	87	145	-	A
BTX14AH/BB14-A2/B2	12	14	14.7	210	135	90	164	+	A
BTX14AHL/BB14L-A2/B2	12	14	14.7	210	135	90	164	- +	D
BTX16	12	14	14.7	230	150	87	161	+	A
BTX20	12	18	18.9	270	175	87	155	+ -	A
BTX20CH	12	18	18.9	270	150	87	161	+ -	A
BTX20HL	12	18	18.9	310	175	87	155		A
BTX24HL/B50-N18L-A/A2/A3	12	21	22.1	350	205	87	162		A
BIX30L	12	30	31.6	400	165	125	175		A
12N5.5-3B	12	5.5	5.8	70	135	60	130		
						60			A
12N5.5-4A	12	5.5	5.8	70	135		130	+ 1 1 1 -	A
BB3L-A/B	12	3	3.2	35	98	56	110	<u>- +</u>	A
BB4L-B	12	4	4.2	50	120	70	92	<u>-</u>	В
BB5L-B	12	5	5.3	65	120	60	130	<u>- +</u>	A
BB7-A	12	8	8.4	120	135	75	133	+ -	В
BB7C-A	12	8	8.4	80	129	89	114		A
BB7L-B2	12	8	8.4	100	135	75	133		E .
BB9-B	12	9	9.5	120	135	75	139	+	A
BB10L-A2/B2	12	11	11.6	120	133	90	145	<u>- </u>	A
BB12AL-A2	12	12	12.6	150	134	80	161	- +	Α
BB12A-A/B	12	13	12.6	150	134	80	161	+	A
BB14A-A2	12	14	14.7	200	134	88	176	<u>+ -</u>	В
BB16AL-A2	12	16	16.8	160	205	70	162	-	A
BB16CL-B	12	19	20	230	175	100	175	- +	F
53030	12	30	31.6	300	178	123	166		С
6N4-2A/A-4	6	4	4.2	25	71	71	93	→	-
6N6-3B/B-1	6	6	6.3	50	95	55	117		В
B49-6	6	10	10.5	80	91	83	159	+ -	В
B38-6A	6	13	13.7	105	119	83	161	□	В
6N11A-1B/3A	6	11	11.6	90	121	58	130	□	В
6N11A-4A	6	11	11.6	90	121	58	130	+ -	В



not require any water refilling. Utilizing advanced AGM technology, these batteries are perfectly suitable for the majority

FEATURES



Maintenance free No water refilling

of powersport applications.



Acid pack included for initial filling



Upright installation only



Completely sealed after filling No gas emission through venting hole



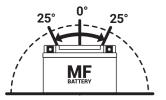
Superior power & extended cycle life

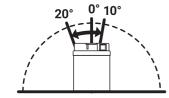


Long shelf life No need to be recharged while stocked

Acid pack included for activation

MOUNTING ANGLES





Medium inclinaison

Suitable for cold weather

Longer voltage hold

Reduction of plate sulfation

COMPATIBLE CHARGERS

<i>B5 10</i>	Battery size up to 20Ah
<i>BS 15</i>	Battery size up to 30Ah
<i>RS 30</i>	Battery size up to 60Ah

B560 Battery size up to 120Ah

BK 20 Battery size up to 40Ah

TECHNICAL FEATURES

BS BATTERY TYPE - 12V	CAPACITY Ah (10Hr)	CAPACITY Ah (20Hr)	CCA (EN) A (-18°C)	DIME L	ENSIONS (±	2mm) H	ASSEMBLY LAYOUT	TERMINAL
BT3L-BS	3	3.2	30	98	56	110	<u></u>	В
BT4B-BS	2.3	2.4	40	113	38	85	-	J
BTR4A-BS	2.3	2.4	45	113	48	85	=	I
BTX4L-BS	3	3.2	50	113	70	85		Α
BT5AL-BS	5	5.3	65	120	60	130		В
BTX4L-BS+/BTZ5S	4	4.2	50	113	70	85		Α
BTX5L-BS	4	4.2	80	113	70	105		Α
BTX6.5L-BS	6.5	6.8	85	139	66	100		В
BTZ7S-BS	6	6.3	130	113	70	105		Α
BTX7A-BS	6	6.3	105	150	87	93	+	Α
BTX7L-BS	6	6.3	100	113	70	130	<u></u>	Α
BT7B-BS	6.5	6.8	85	150	65	93	+	Α
BT9B-BS	8	8.4	120	150	70	105	+	Α
BTX9-BS	8	8.4	135	150	87	105	+ 1 1 1 -	Α
BTZ10S-BS	8.6	9	190	150	88	93	+	Α
BT9A-BS	9	9.5	115	135	75	139	+	Α
BT12A-BS	10	10.5	175	150	88	105	+	Α
BT12B-BS	10	10.5	210	150	69	130	+111-	Α
BTX12-BS	10	10.5	180	150	87	130	+	Α
BTZ12S-BS	11	11.6	215	150	88	110	+	Α
BT14B-BS	12	12.6	210	150	69	145	+	Α
BTX14-BS	12	12.6	200	150	87	145	+	Α
BTX14L-BS	12	12.6	200	150	87	145		Α
BTX14H-BS	12	12.6	200	150	87	145	+ 1 1 -	Α
BTX14AH-BS	12	12.6	210	133	90	164	+	Α
BTX14AHL-BS	12	12.6	210	133	90	164	<u></u>	Α
BTZ14S-BS	11.2	11.8	230	150	88	110	+ 1 1 -	Α
BTX16-BS	14	14.7	230	150	87	161	+111-	Α
BTX16-BS-1	14	14.7	230	150	87	161	+	E
BTX20-BS	18	18.9	270	175	87	155	+ 1 1 -	Α
BTX20A-BS	18	18.9	270	150	87	161	+	Α
BTX20CH-BS	18	18.9	270	150	87	161	+	Α
BTX20L-BS	18	18.9	270	175	87	155	<u> </u>	Α
BTX20HL-BS	18	18.9	310	175	87	155		Α
BTX20H-BS	18	18.9	310	175	87	155	+	Α
BTX24HL-BS	21	22.1	350	205	87	162	<u></u>	Α
BIX30L-BS	30	31.6	400	165	125	175		Α



which reduces battery-killing plate sulfation. This results in a longer battery life, especially in standby or storage mode. These conventional batteries are perfectly suitable for entry-level powersport and lawn & garden vehicles with standard requirements.

FEATURES

Has to be checked periodically Refilled with water if necessary

Acid pack included for initial filling

Upright installation only

Handle with care to prevent acid spillage

Regular life duration

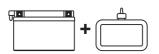
Long shelf life No need to be recharged while stocked



Internal gas emission through venting hole

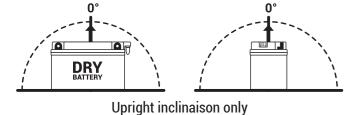


Wide variety of 6V & 12V models



Acid pack included for activation

MOUNTING ANGLES



COMPATIBLE CHARGERS

<i>BS 10</i>	Battery size up to 20Ah
<i>BS 15</i>	Battery size up to 30Ah
<i>BS 30</i>	Battery size up to 60Ah
<i>B560</i>	Battery size up to 120Ah
BK 20	Battery size up to 40Ah

TECHNICAL FEATURES

BS BATTERY TYPE - 12V HIGH PERFORMANCE	CAPACITY Ah (10Hr)	CAPACITY Ah (20Hr)	CCA (EN) A (-18°C)	DIME	NSIONS (±2	2mm) H	ASSEMBLY LAYOUT	TERMINAL
BB2.5L-C	2.5	2.6	20	80	70	105	- I	
BB3L-A	3	3.2	30	98	56	110	\$ - h	В
BB3L-B	3	3.2	30	98	56	110		В
BB4L-B	4	4.2	50	120	70	92	- □□□ +	A
BB4L-A	4	4.2	50	120	70	92	4+	A
BB5L-B	5	5.3	65	120	60	130		В
BB6.5L-B	6.5	7	65	138	73	107		В
BB7B-B	7	7.4	85	150	60	130	4	В
BB7-A	8	8.4	105	135	75	133	4	В
BB7L-A	8	8.4	105	135	75	133		В
BB7C-A	8	8.4	85	130	90	114		E
BB7L-B	8	8.4	85	135	75	133		В
BB7L-B2	8	8.4	85	135	75	133		Α
BB9-B	9	9.5	115	135	75	139	+ -	В
BB9L-B	9	9.5	115	135	75	139		В
BB9L-A1	9	9.5	100	135	75	139	- +	Α
BB9L-A2	9	9.5	100	135	75	139	<u></u>	Α
BB9A-A	9	9.5	100	135	75	155	4 1 1 -	В
BB10L-A2	11	11.6	130	135	90	145	- +	D
BB10L-B	11	11.6	130	135	89	145	p	В
BB10L-B2	11	11.6	130	135	89	145	p	D
BB10L-BP	11	11.6	165	135	89	145		В
BB10A-A2	11	11.6	160	135	89	155	4 -	D
BB12A-A	12	12.6	155	134	80	160		В
BB12A-B	12	12.6	155	134	80	160	+	В
BB12AL-A	12	12.6	155	134	80	160	4	В
BB12AL-A1	12	12.6	155	134	80	160	4	Α
BB12AL-A2	12	12.6	155	134	80	160		В
BB12B-B2	12	12.6	155	160	90	130	+	D
BB12C-A	12	12.6	155	134	80	175	4	Α
BB14-A2	14	14.7	175	134	89	166	4	D
BB14-B2	14	14.7	175	134	89	166	+	D
BB14L-A	14	14.7	190	134	89	166	□ +	В
BB14L-A1	14	14.7	175	134	89	166	□	E
BB14L-A2	14	14.7	175	134	89	166		D
BB14L-B2	14	14.7	175	134	89	166		D
SBB14L-A2	14	14.7	175	134	89	166		D
SBB14L-B2	14	14.7	175	134	89	166		D
BB14A-A1	14	14.7	175	134	89	176	_	В
BB14A-A2	14	14.7	175	134	89	176		D
BB16AL-A2	16	16.8	210	207	71.5	164	4 —□□□ +	F
BB16-B	19	20	215	175	100	155	<u>+</u>	В
BB16L-B	19	20	215	175	100	155		В
BB16-B-CX	19	20	255	175	100	155	<u></u>	В
BB16HL-A-CX	19	20	255	175	100	155	+	В
BB16B-A	16	16.8	210	160	90	161	4	A



TECHNICAL FEATURES

TECHNICAL FEATURES DRY

TERMINAL

ASSEMBLY LAYOUT

BS BATTERY TYPE - 12V	CAPACITY	CAPACITY	CCA (EN)	DIME	NSIONS (±	2mm)	ASSEMBLY LAYOUT	TERMINAL
HIGH PERFORMANCE	Ah (10Hr)	Ah (20Hr)	A (-18°C)	L	W	Н	A22EMBLY LAYOUT	TERMINAL
BB16B-A1	16	16.8	210	160	90	161	4	С
BB16AL-A2	16	16.8	210	207	71.5	164	-	F
SBB16AL-A2	16	16.8	210	207	71.5	164		F
HBB16A-A/AB	16	16.8	210	151	91	180	4	С
BB16CL-B	19	20	250	175	100	175	- +	Α
B50-N18L-A/A2	20	21.1	250	205	90	162		С
B50-N18L-A3	20	21.1	250	205	90	162	- +	Α
B50-N18L-A-CX	20	21.1	270	205	90	162		С
SB50-N18L-A-A2	20	21.1	250	205	90	162		С
B50-N18A-A	20	21.1	250	205	90	176	4+111-	С
BB18-A	18	18.9	235	180	90	162	4	С
BB18L-A	18	18.9	235	180	90	162	-	С
BB18L-A2	18	18.9	235	180	90	162		С
B60-N24-A	28	29.5	280	184	124	175		G
B60-N24L-A	28	29.5	280	184	124	175	4	G
B60-N24AL-B	28	29.5	280	184	124	175		G
SB60-N24AL-B	28	29.5	280	184	124	175	- -	G
B60-N30-A	30	31.6	300	184	130	170	4	G
B60-N30L-A	30	31.6	300	184	130	170	□	G
B60-N30L-B	30	31.6	300	184	130	170		G
BB30L-B	30	31.6	300	165	130	176		Α
BB30CL-B	30	31.6	300	165	130	192		Α
BHD-12	29	29.5	280	205	130	165	4	Н
51814	-	19	210	186	82	171		-
51913	-	19	210	186	82	171	₹	-
52515	-	30	300	186	130	170		G
53030	-	30	300	184	130	170	+	G

BS BATTERY TYPE - 12V	CAPACITY	CAPACITY	CCA (EN)	DIME	NSIONS (±2	2mm)	ASSEMBLY LAYOUT	TERMINAL
DO DATTENT TIFE - 12V	Ah (10Hr)	Ah (20Hr)	A (-18°C)	L	W	Н	ASSEMBLI LATOUT	TENWINAL
12N5-3B	5	5.3	40	120	61	130		В
12N5.5-3B	5.5	5.8	55	135	60	130		В
12N5.5-4A	5.5	5.8	55	135	60	130	4+1111-	F
12N5.5-4B	5.5	5.8	55	135	60	130	+ -	В
12N5.5A-3B	5.5	5.8	55	103	90	114		-
12N6.5-3B	6.5	6.8	55	137	66	100	_ _	В
12N7-3A	7	7.4	75	135	75	133		В
12N7-3B	7	7.4	75	135	75	133	+ _	В
12N7-4A	7	7.4	75	135	75	133	4+111-	В
12N7-4B	7	7.4	75	135	75	133	+	В
12N7A-3A	7	7.4	70	150	60	130		В
12N7A-4A	7	7.4	70	150	60	130	4	В
12N9-3B	9	9.5	85	135	75	139		В
12N9-4B-1	9	9.5	85	135	75	139	+ -	В
12N12A-4A-1	12	12.6	120	134	81	160	4+1111-	В
12N14-3B	14	14.7	135	134	89	166		D

	All (IUII)	All (ZUII)	A (-10 C)	L	W	Н		
6N2-2D	2	2.1	-	70	47	96	→	-
6N2A-2C	2	2.1	-	70	47	96	-	-
6N2A-2C-1	2	2.1	-	70	47	96	-	-
6N2A-2C-2	2	2.1	-	70	47	96	-	-
6N4-2A	4	4.2	-	71	71	96		-
6N4-2A-2	4	4.2	-	71	71	96		-
6N4-2A-3	4	4.2	-	71	71	96		-
6N4-2A-4	4	4.2	-	71	71	96		-
6N4-2A-6	4	4.2	-	71	71	96		-
6N4-2A-7	4	4.2	-	71	71	96	4-III-0	-
6N4-2A-8	4	4.2	-	71	71	96		-
6N4A-4D	4	4.2	-	61	57	130		-
6N4B-2A-1	4	4.2	-	102	48	96	4 1 1 1	-
6N4B-2A-2	4	4.2	-	102	48	96		-
6N4B-2A-3	4	4.2	-	102	48	96		-
6N4B-2A-4	4	4.2	-	102	48	96		-
6N4B-2A-5	4	4.2	-	102	48	96		-
6N5.5-3D	5.5	5.8	-	90	70	100	<u></u>	-
6N5.5-1D-1	5.5	5.8	-	90	70	100		-
6N6-1B-1	6	6.3	-	99	57	111		-
6N6-3B	6	6.3	-	99	57	111		В
6N6-3B-1	6	6.3	-	99	57	111		В
6N6-1D-2	6	6.3	-	99	57	111	4-11-1	-
6N6-1C	6	6.3	-	99	57	111	→	-
B39-6	7	7.4	-	126	48	126	□	В
B49-6	10	10.5	-	91	83	160	I	В
B38-6A	13	13.7	-	119	83	161	+	В
6N11-2D	11	11.6	-	150	70	100		В
6N11A-1B	11	11.6	-	122	62	131		В
6N11A-3	11	11.6	-	122	62	131		В
6N11A-4	11	11.6	-	122	62	131	+	В
6N11A-3A	11	11.6	-	122	62	131		В
6N11A-3B	11	11.6	-	122	62	131		В
6N11A-4A	11	11.6	-	122	62	131		В
B54-6 (6N12A-2C)	12	12.6	-	156	57	116		В
B54-6A (6N12A-2D)	12	12.6	-	156	57	116		В
6N12-1B	12	12.6	-	105	75	140		В
6BBL-B	8	8.4	-	120	70	95		В

Non-exhaustive list

BS BATTERY TYPE - 6V

























































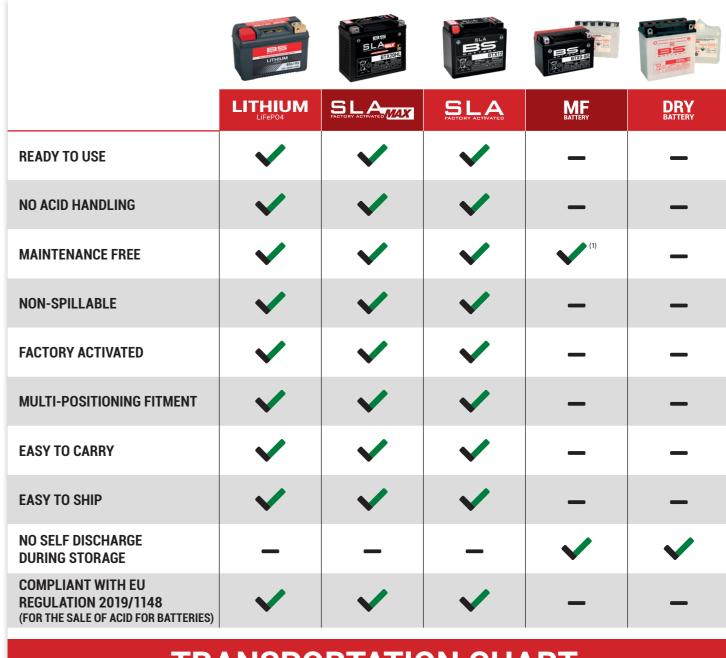
PLUG PLAY SOLUTION





+80 AVAILABLE TYPES OF "READY TO START" BATTERIES

COMPARATIVE FEATURES



TRANSPORTATION CHART									
ROAD FREIGHT	~	~	~	(2)	(2)				
AIR FREIGHT	(2)	~	~	_	_				
SEA FREIGHT	~	~	~	(2)	(2)				
SUITABLE FOR E-COMMERCE UNDER CERTAIN CONDITION									

⁽¹⁾ Once activated

The Power you need...

⁽²⁾ According to ADR, IMDG & IATA regulations

UPGRADE CROSS REFERENCE CHART

LITHIUM	SLA MAX	SLA	MF	DRY
BSLi-02		BTZ5S/BTX4L+	BTZ5S/BTX4L-BS+	
BSLi-02		BTZ6S/BTX5L	BTZ6S-BS	
BSLi-02		BTZ7S	BTZ7S-BS	
BSLi-03		BT7B-4	BT7B-BS	
BSLi-02		BTZ7V		
BSLi-02		BTZ8V		
BSLi-03		BT9B-4	BT9B-BS	
BSLi-04/06		BTZ10S	BTZ10S-BS	
BSLi-04/06		BTZ12S	BTZ12S-BS	
BSLi-04/06		BT12B-4	BT12B-BS	
BSLi-04/06		BTZ14S	BTZ14S-BS	
BSLi-04/06		BT14B-4	BT14B-BS	
BSLi-10	51913 W4X	SLA12-19		51814;51913
		BT4B-5	BT4B-BS	
		BTR4A-5	BTR4A-BS	
BSLi-02		BTX4L+/BTZ5S	BTX4L-BS+/BTZ5S-BS	
BSLi-02		BTX5L/BTZ6S	BTX5L-BS	
BSLi-02		BTX7L	BTX7L-BS	
BSLi-03		BTX7A	BTX7A-BS	
BSLi-03		ВТХ9	BTX9-BS	
BSLi-04/06		BT12A	BT12A-BS	
BSLi-04/06		BTX12	BTX12-BS	
BSLi-04/06	BTX14H WAX	BTX14	BTX14-BS	
BSLi-08	BTX14HL W4X	BTX14L	BTX14L-BS	
BSLi-04/06	BTX14AH MAX	BTX14AH/BB14-A2/B2	BTX14AH-BS	BB14-A2 (12N14-4A); BB14-B2
BSLi-05	DIXIIIII	BTX14AHL/BB14L-A2/B2	BTX14AHL-BS	BB14L-A2 (12N14-3A); BB14L-B2
BSLi-07	BTX16H WAX	BTX16	BTX16-BS	BETTE (TERTT ON), BETTE BE
BSLi-09	21/11011	BTX20	BTX20-BS	
BSLi-09		BTX20CH	BTX20CH-BS; BTX20A-BS	
BSLi-10	BTX20HL WAX	BTX20HL	BTX20L-BS; BTX20HL-BS	BB18L-A
BSLi-10		BTX24HL/B50-N18L-A/A2/A3	BTX24HL-BS	B50-N18L-A3
BSLi-12	BIX30HL WAX	BIX30L	BIX30L-BS	BB30L-B
		6N11A-1B/3A		6N11A-1B; 6N11A-3A
		6N4-2A/A-4		6N4-2A; 6N4-2A-4
		6N6-3B/B-1		6N6-3B; 6N6-3B-1
		6N11A-4A		6N11A-4; 6N11A-4A
		B49-6		B49-6
		B38-6A		B38-6A
BSLi-02		12N5.5-3B		12N5.5-3B
		12N5.5-4A		12N5.5-4A
BSLi-01		BB3L-A/B		BB3L-A; BB3L-B
BSLi-02		BB4L-B		BB4L-B
BSLi-02		BB5L-B		BB5L-B (12N5-3B)
BSLi-03		BB7-A		BB7-A (12N7-4A)
BSLi-02		BB7C-A		BB7C-A
BSLi-02		BB7L-B2		BB7L-B (12N7-3B) ; BB7L-B2
BSLi-03		BB9-B		BB9-B (12N9-4B-1)
BSLi-05		BB10L-A2/B2		BB10L-A2; BB10L-B2; BB10L-BP
BSLi-05		BB12AL-A2		BB12AL-A; BB12AL-A2
BSLi-04/06		BB12A-A/B		BB12A-A (12N12A-4A-1) ; BB12A-B
BSLi-04/06		BB14A-A2		BB14A-A2
BSLi-04/06	BTX14AH WAX	BB14-A2/B2/BTX14AH	BTX14AH-BS	BB14-A2 (12N14-4A) ; BB14-B2
BSLi-05	2	BB14L-A2/B2/BTX14AHL	BTX14AHL-BS	BB14L-A2 (12N14-3A); BB14L-B2
BSLi-05		BB16AL-A2	STATIANE DO	BB16AL-A2
BSLi-08		BB16CL-B		BB16CL-B
BSLi-10		B50-N18L-A/A2/A3/BTX24HL	BTX24HL-BS	B50-N18L-A3
BSLi-12		53030	STALTIL DO	53030
DOLI 12		00000		

BATTERY TYPE NUMBER EXPLANATION

SLA MAX & SLA





а	b	С	d	е	f
ВТ	X	20	Н	L	
ВВ		9			В
ВТ	Z	10		S	

- BS maintenance free batteries mark
- High performance
- Performance level
- High performance
- Polarity location
- Exhaust opening location (not concerned for SLA)

MF





а	b	С	d	е	-	f
ВТ	X	20	Н	L	-	BS
ВТ	Z	10		S	-	BS

- BS maintenance free batteries mark
- High performance
- Performance level
- High performance
- Polarity location
- Bottle supplied electrolyte

DRY HIGH PERFORMANCE





а	b	С	d	-	е	f
BB	16	Α	L	-	Α	2

- a High performance
- Cranking / starting power
- Variant battery size indication
- (for types with same capacity)
- Polarity location
- Exhaust opening location
- Terminal type

а	b	-	С	d	е	_	f
В	50	-	N	18	L	-	A/A2

- a High performance
- Cranking / starting power
- Normal vented type
- Performance level
- Polarity location
- Exhaust opening location

DRY





а	b	С	d	-	е	f	-	g
6	N	4	В	-	2	Α	-	3
12	N	12	Α	-	4	Α	-	1

- Nominal voltage
- Normal vented type
- Battery capacity (10 hours rate basis)
- Variant battery size indication (for types with same capacity)
- Polarity location
- Exhaust opening location



BOX CONTENT



FEATURES

- > Auto detect lead acid or Lithium technology
- Adaptable charging algorithm for lead acid & Lithium (LiFePO4)
- > Safe: connection spark free, reverse polarity, short circuit and internal overheat protection
- > Easy to use: connect & forget
- > 6V & 12V manual switch selection
- > Battery size: up to 20Ah

BATTERY COMPATIBILITY



CHARGING CURVE - 9 STAGES



*No float & maintenance stages for Lithium. Once the battery is fully charged, the charge is stopped.

Lithium LiFePO4

BOX CONTENT



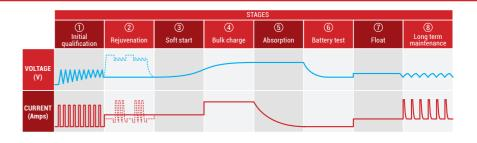
FEATURES

- > Ideal for charging during winter season
- > Safe: connection spark free. Reverse polarity, short circuit and internal overheat protection
- > Easy to use: connect & forget
- > Multiaxis hook
- > Battery size: up to 30Ah

BATTERY COMPATIBILITY



CHARGING CURVE - 8 STAGES





BOX CONTENT



FEATURES

LEAD ACID & LITHIUM

- > Auto detect lead acid or Lithium technology
- > Adaptable charging algorithm for lead acid & Lithium (LiFePO4)
- > Safe: connection spark free, reverse polarity, short circuit and internal overheat protection
- > Easy to use: connect & forget
- > Multiaxis hook
- > Battery size: up to 60Ah

BATTERY COMPATIBILITY









CHARGING CURVE - 9 STAGES



Lithium. Once the battery is fully

SMART BATTERY CHARGER WITH RECONDITIONING FUNCTION

100% AUTOMATIC | 12V - 1/4/6A LEAD ACID

BOX CONTENT



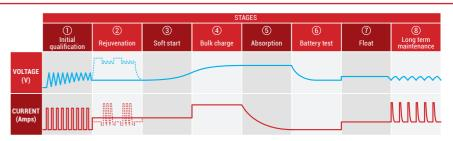
FEATURES

- > Ideal for charging during winter season
- > Safe: connection spark free, reverse polarity, short circuit and internal overheat protection
- > Easy to use: connect & forget
- > Battery thermal run away protection
- > Selectable battery type (Calcium, Gel, AGM/Wet) and charge rate (1A/4A/6A)
- > Battery size: up to 120Ah

BATTERY COMPATIBILITY



CHARGING CURVE - 8 STAGES





BOX CONTENT



FEATURES

- > Charges and maintains 3 batteries with different voltage and technologies at once
- > Auto detect lead acid or Lithium technology
- > Adaptable charging algorithm for lead acid & Lithium (LiFePO4)
- > Force mode: to activate low voltage "dead" lead acid battery or wake up "dead" LiFePO4 battery
- > Easy to use: connect & forget
- > Safe: connection spark free, reverse polarity, short circuit and internal overheat protection
- > Battery size: up to 40Ah

BATTERY COMPATIBILITY



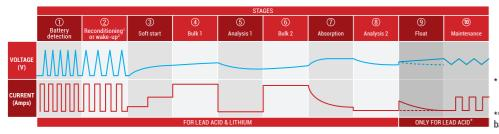








CHARGING CURVE - 10 STAGES



- * Only if force mode is selected:
- For lead acid: reconditioning stage
- For lithium: wake-up stage.
- ** No float & maintenance stages for Lithium. Once th battery is fully charged, the charge is stopped.

CHARGER SELECTION CHART

	255 10 				
	<i>BS 10</i>	<i>BS 1</i> 5	<i>BS 30</i>	<i>B5 60</i>	BK 20
CHARGE MODE	6v & 12v	12v	12v	12v	6v & 12v
CHARGING CURRENT	1A	1.5A	3 A	1a - 4a - 6a	3x 2A
BATTERY COMPATIBILITY	LEAD ACID & LITHIUM	LEAD ACID	LEAD ACID & LITHIUM	LEAD ACID	LEAD ACID & LITHIUM
CHARGING PROGRAM	9 STAGES	8 STAGES	9 STAGES	8 STAGES	10 STAGES
BATTERY SIZE	UP TO 20Ah	UP TO 30Ah	UP TO 60Ah	UP TO 120Ah	UP TO 40Ah
BATTERY SIZE FOR MAINTENANCE	UP TO 40Ah	UP TO 60Ah	UP TO 120Ah	UP TO 180ah	UP TO 80Ah
RECONDITIONING FUNCTION	NO	YES	NO	YES	YES
FIXATION	NO	MULTIAXIS Hook	MULTIAXIS Hook	NO	DISPLAY PARTS (OPTION)
SUITABLE FOR					# 14 # <u>*</u>

ACCESSORIES

PA 01



FUSED RING TERMINAL LEADSET Satisfies all the battery charging needs without any risks PA 03



CIGAR PLUG LEADSET
Allows to charge throught the cigarette outlet

CL 02



Isolated clamps - Safe for every use




Get back on the road in no time thanks to our ultra-compact and powerful battery jump starter! The Power Box is a versatile back-up solution able to jump start vehicles, to charge USB devices and to make emergency lighting. Ultra safe, this jump starter is delivered with smart cable to ensure spark-proof connection and reverse polarity protection. With compact conception, it can be put inside any motorcycle trunk, glove box or adventurer backpack. It ensures you to always start your vehicles and charge your mobile devices everywhere.

FEATURES

- > Compact & powerful lithium booster rated at 200A (400A peak current)
- > Up to 20 jump starts in one charge
- > Designed for gas and diesel engines

- > Power supply for all USB devices
- > LED flashlight function with 3 modes
- > Very safe: smart cable with spark-proof connection and reverse polarity protection



THE POWER YOU NEED... EVERYWHERE! PB 01

FUNCTIONS







SAFE LITHIUM BOOSTER

Gas engines up to 5000cc - 5.0L Diesel engines up to 2500cc - 2.5L

POWER SUPPLY

USB output 5V 2.1A for mobile devices Output 12V 10A for vehicle products

LED FLASHLIGHT

3 modes: powerful constant light, strobe & SOS













COMPATIBILITY

BATTERY CHARGER FOR:

Mobile devices: smartphones, tablets, hd action

cameras, music players, wireless speakers and more!











BATTERY BOOSTER FOR:

Moto, scooter, snowmobile, watercraft, lawn & garden, car, boat

UNIVERSAL PLUGS

VERY SIMPLE TO CHARGE AND TO BE RECHARGED!

TESTERS

BT 01

BATTERY CONDITION INDICATOR

- > For 12V battery
- > Shows battery condition at the push of a button
- Offers the confidence of knowing when your battery is fully charged or not
- > Easy to use
- > Waterproof





BST 50

POWERSPORT BATTERY TESTER

- > Specializing in advanced battery and electrical diagnostics
- > Voltmeter: from 7V to 30V
- > Designed for batteries from 2.5 to 30 Ah
- > Test approach with OEM battery number (equivalent table)
- > Instantaneous analysis (result within 1 second): battery voltage, available power at start, state of the battery
- > Test without disconnecting the battery or an separate battery
- > LED display





BT 02

BATTERY & ALTERNATOR TESTER

- > For 12V battery
- > Test the condition of your battery and alternator
- > Connect the crocodile clip to battery terminal and check alternator or battery
- > Easy to use







POS MATERIAL

BATTERY DISPLAY

This display allows to promote batteries, chargers, testers and booster.

DIMENSIONS:

Height: 1 700 mm | Width: 610 mm | Depth: 500 mm





BK 20 - ASSEMBLY PARTS FOR BATTERY DISPLAY

ref 700548

This accessory allows to mount up to two BK 20 chargers on battery display. Ideal to create a small charging station.





DEALER PACK

ref 900055

The dealer pack is conditionned in one box and contains: 6 t-shirts (2x M - 2x L - 2x XL) + 6 neck warmers + 6 pens + 6 pads A5



WINDFLAG

ref 900108

Light and easy to carry, this windflag can be used indoors or outdoors. Ideal for shops or fair.

DIMENSIONS: 2 900 mm



WELCOME CARPET

POS MATERIAL

ref 900108

This entrance carpet is ideal for shops or showrooms. This carpet captures humidity in winter, dust and dirt in summer. Oil and water resistant, washable easily, non-slip backing, 100% polyamide (±2 500 g/m²), Thickness ±7 mm: to fit under any door.

DIMENSIONS: 600 x 950 mm



BS RACING POSTERS

ref 900130

ref 900131

Ideal to promote BS Battery sponsoring in your stores, showrooms or fairs. 2x 3 posters per box.

DIMENSIONS: 420 x 297 mm (A3)



BS FACTORY POSTERS

Ideal to promote BS Battery products in your stores, showrooms or fairs. 2x 4 posters per box.

DIMENSIONS: 420 x 297 mm (A3)



POS MATERIAL





POS MATERIAL

PADDOCK CARPET

DIMENSIONS: 950 x 2 200 mm

(± 2 500 g/m²).

SOFTSHELL

ref 900110 to 900115

Waterproof and windproof material with membrane and inner fleece. Elasticized lower body tightening. Wrist strap with Velcro.

Produced by Kenny.

SIZE: S to XXXL



BODYWARMER ref 900133 to 900138

Bodywarmer jacket with zipper. Zipped pockets on the front. Collar with very soft finish. Produced by Kenny.

SIZE: S to XXXL



CAP

ref 900106

Cap with eyelets and adjustment by plastic paw. Produced by Kenny.





This carpet prevents fuel and lubricant spills when

carrying out maintenance and repairs. FIM compliant,

washable easily, non-slip backing, 100% polyamide

SWEAT-SHIRT

ref 900116 to 900121

Sweat-shirt (80% cotton and 20% polyester) with hood and zip, 300 gr.

SIZE: S to XXXL



T-SHIRT

ref 900122 to 900127

100% Ringspun cotton 190 gr.



UMBRELLA

ref 900054

Elegant, strong and durable with a racing look. Automatic opening, foam rubber handle.

DIMENSIONS: Length: 100 mm | Diameter: 1 300 mm



KEYRING

ref 900107

ref 900109

Elastic band with hook, prefect for hang the keys.

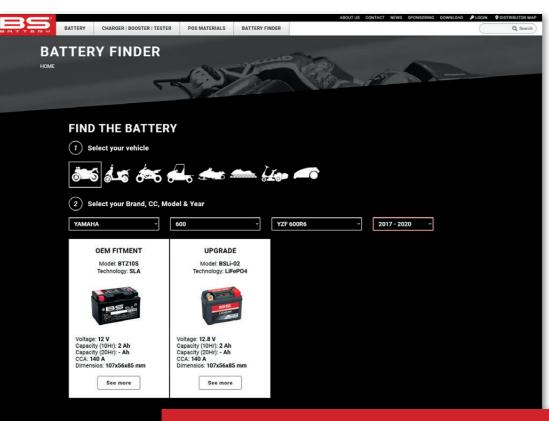
DIMENSIONS: 425 x 40 mm



Flash to see more







FIND THE BATTERY YOU NEED...



The Power you need...

H @ □ III | www.bs-battery.com

20 22



The Power you need...



BATTERY | CHARGER | BOOSTER | TESTER